## HILLS GUARANTEE

HILLS INDUSTRIES LIMITED undertake that if any part of its manufacture has failed to operate correctly due to faulty workmanship or defective material, it will repair or replace the part free of cost for a period of TEN (10) years from the date of purchase of the article, given fair wear and tear. The line is also guaranteed for a period of one (1) year. Evidence of unfair usage or incorrect adjustment by the owner will void this promise.

HILLS INDUSTRIES LIMITED will not be responsible for any costs in connection with freight or postage, or for the expenditure necessary to dismantle the article, replace the part in position and re-assemble the article.

This guarantee is in addition to any rights or remedies conferred on the consumer by the Trades Practices Act or state laws.

As a proudly Australian manufacturer, we are committed to provide you complete customer satisfaction. If you have questions about this product, or find there are missing or damaged parts. PLEASE CALL Hills direct on **1300 300 819** (cost of a local call) for assistance during normal business hours.

HILLS INDUSTRIES LIMITED do not recommend the application of a 'canopy' on any of their outdoor dryer range.

Unless any addition or attachment to this product has HILLS specific approval or is sold as a HILLS product the warranty on this product is waived. This product is designed to perform a specific task under established test loads and unauthorised attachments may produce stresses for which the design is not appropriate.

Design, specifications and colours are subject to change without notice.

#### HILLS INDUSTRIES LIMITED

A.B.N. 35 007 573 417 ISSUE 31/10/00

**IMPORTANT:** Please retain this owners manual for spare parts identification. Record the following information from the carton for future reference.

Product Number:	FD
Record date of pur	rchase
Name and location	of store



"Designed not to be noticed"

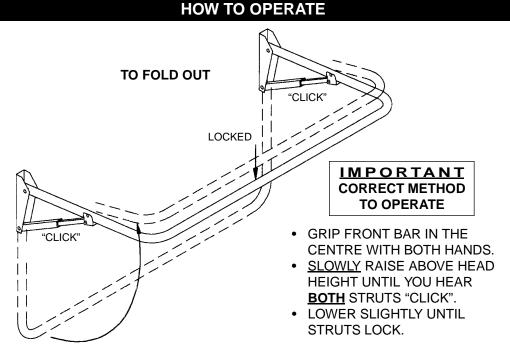
# OWNER'S MANUAL

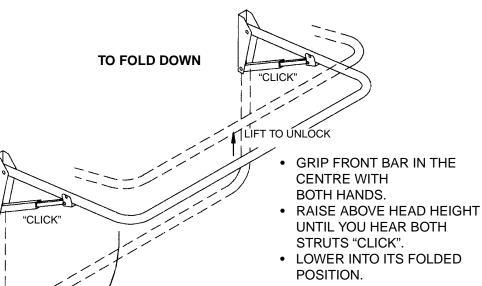
IMPORTANT: READ OWNER'S MANUAL AND WARNINGS BEFORE ASSEMBLING AND USING THIS PRODUCT

"PATENTS AND REGISTERED DESIGNS APPLY TO THIS PRODUCT"

RD13084d

### WARNINGS — MAINTENANCE





position.

NOTE: Raising frame other than from centre may result in

side only until locked strut "clicks", then lower into folded

only 1 strut locking. If this occurs, raise frame on locked

#### **WARNINGS**

**DO NOT** ALLOW CHILDREN OR PETS TO SWING ON THE PARALINE OR ITEMS OF LAUNDRY.

**DO NOT** UNLOCK AND ALLOW TO DROP DOWN UNCONTROLLED.

**DO NOT** USE FOR ANY PURPOSE OTHER THAN TO HANG AND DRY WASHING.

- \* INJURY MAY OCCUR FROM THE MISUSE OF THIS PRODUCT.
- \* ENSURE WHEN RAISING AND LOWERING YOUR PARALINE THAT BYSTANDERS (IN PARTICULAR CHILDREN) ARE WELL CLEAR.

#### **MAINTENANCE**

\* LINE TENSIONING:

REMOVE EXCESSIVE SLACK FROM THE LINES BY STARTING AT ONE TIE OFF POINT AND WORKING THE SLACK LINES TOWARDS THE SECOND TIE OFF POINT. UNTIE THE LINE AND PULL THE ACCUMULATED SLACK LINE THROUGH THE LINE TENSIONER AND RE-TIE. SEE DIAGRAM 9.

**IMPORTANT:** DO NOT OVER TENSION THE LINE AS THIS MAY BOW THE END FRAMES.

- \* WE DO NOT RECOMMEND THE USE OF OIL OR "WD" TYPE LUBRICANTS ON ANY PART OF THE PARALINE.
- \* WIPE AWAY ANY DIRT AND DUST FROM THE TELESCOPIC STRUTS WITH A DAMP CLOTH ONCE A MONTH. MORE REGULARLY IN DUSTY CONDITIONS.
- \* INSPECT YOUR PARALINE REGULARLY FOR SIGNS OF DAMAGE OR WEAR. DO NOT USE YOUR PARALINE IF PARTS ARE WORN OR DAMAGED. CONSULT YOUR LOCAL HILLS CUSTOMER SERVICE DIVISION FOR REPLACEMENT PARTS.

  REFER TO THE LIST BELOW FOR REQUIRED REPLACEMENTS.
- TO MAINTAIN THE APPEARANCE AND DURABILITY OF THE COATING ON THE METAL COMPONENTS WE RECOMMEND A TWICE YEARLY APPLICATION OF A REPUTABLE BRAND OF CAR POLISH OR WAX.

# CHECK LIST SPARE PARTS

	PARTS DESCRIPTION	QTY
CONTENTS OF	END FRAME TUBES	2
CARTON	SPACER TUBE	1
	PIVOT BRACKETS	2
	WALL BRACKETS	2
	TELESCOPIC STRUTS	2
	LINE	25M
	ACCESSORY BAG	1
CONTENTS OF	BOLT A — 5/16 BSW x 2 1/4" CH SN	4
ACCESSORY	BOLT B — 5/16 BSW x 1 1/2" CH SN	2
BAG	BOLT C — 5/16 BSW x 1 1/4" HEX	2
	NUT A — 5/16 UNC NYLOC	8
	END CAP — SQUARE	2
	END CAP— OVAL	2
	LINE TENSIONER	2

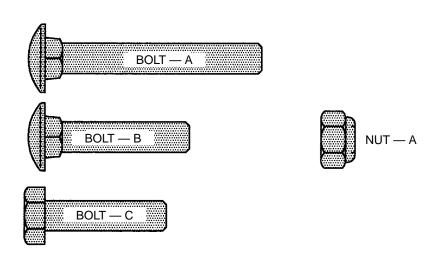
SPARE PARTS ARE AVAILABLE FROM YOUR DEALER. REFER TO THE LIST BELOW FOR REQUIRED REPLACEMENTS.

PART NAME	ORDER KIT NUMBER
POLY CORE LINE 40M — BEIGE	FD902716
LINE TENSIONER	FD901932

A MORE COMPREHENSIVE RANGE OF SPARE PARTS ARE AVAILABLE UPON REQUEST. PLEASE CALL HILLS DIRECT ON 1300 300 819 (COST OF A LOCAL CALL) FOR ASSISTANCE DURING NORMAL BUSINESS HOURS.

# **FASTENER CHART**

#### **DRAWN FULL SIZE**



## **OPTIONAL MOUNTING KITS**

	ORDER KIT NUMBER
GROUND MOUNT KIT GROUND MOUNT KIT	FD45072 — SALTBUSH FD40782 — FEDERATION GREEN
SOCKET KIT	FD40388

## INSTALLATION: RECOMMENDED FOR BRICK WALL AND POST MOUNT ONLY

